

ACE PILLAR Co., Ltd. 2022 Q1 Investor Conference

2022.05.20





Participants

- Chairman Michael Lee
- > CEO Chris Li
- CFO Denise Chen



Agenda

- > QI Financial Results
- Business Update and Outlook
- > **Q&A**



Safe Harbor Notice

This presentation contains forward-looking statements and is subject to risks and uncertainties. Actual results may differ materially from those contained in the forward-looking statements.

Except as required by law, we undertake no obligation to update any forward-looking statement, whether as a result of new information, future events, or otherwise.





2022 QI Financial Results



Consolidated Statement of Comprehensive Income (Quarterly)

Unit: NT\$ Million	2022Q1	2021Q4	QoQ	2021Q1	YoY	
One : 1415 Fillion	2022Q1		amt g%		amt g%	
Net Sales	935 100%	792 100%	143 18%	878 100%	57 6%	
Cost of Goods Sold	(766)	(650)	(116)	(709)	(57)	
Gross Margin	169 18%	142 18%	27 19%	169 19%	0 0%	
Operating Expenses	(130) -14%	(113) -14%	(17)	(107) -12%	(23)	
Operating Income	39 4%	29 4%	10 34%	62 7%	(23) -37%	
Non-operation Income,Net	16	3	13	0	16	
Profit(Loss) before Tax	55 6%	32 4%	23 72%	62 7%	(7) -11%	
Net Income	42 5%	25 3%	17 68%	49 6%	(7) -14%	
Shareholders of the Company	40 5%	25 3%	15 60%	49 6%	(9) -18%	
EPS (NT\$) (a)	0.35	0.23	0.12	0.44	(0.09)	

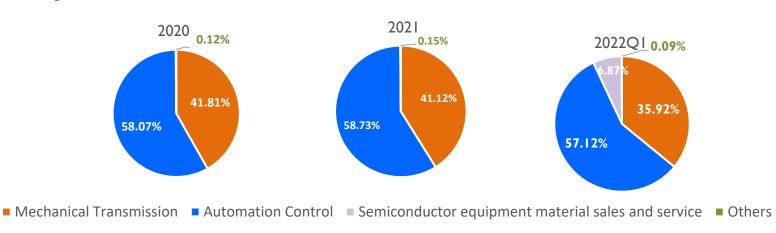
(a) EPS was calculated based on total weighted-averaged outstanding shares



Sales By Area



Sales By Product





Consolidated Balance Sheet Highlights

Unit: NT\$ Million	2022.03.31		2021.12.31		QoQ		2021.03.31		YoY	
					amt	g%			amt	g%
Cash & Equivalent	415	12%	493	16%	(78)	-16%	902	31%	(487)	-54%
Accounts Receivable	1,238	35%	1,083	35%	155	14%	1,109	38%	129	12%
Inventory	812	23%	666	22%	146	22%	398	14%	414	104%
Property, plant and equipment	383	11%	362	12%	21	6%	410	14%	(27)	-7%
Total Assets	3,549	100%	3,053	100%	496	16%	2,941	100%	608	21%
Accounts Payable	600	17%	551	18%	49	9%	428	15%	172	40%
Total Liabilities	1, 44 7	41%	1,000	33%	447	45%	919	31%	528	57%
Equity	2,102	59%	2,053	67%	49	2%	2,022	69%	80	4%
Net Worth/Share	18.00		18.29		(0.29)		18.01		(0.01)	



Key Financial Ratios

	2022.03.31	2021.12.31	QoQ	2021.03.31	YoY
AR Turnover (Days)	113	102	11	105	8
Inventory Turnover (Days)	88	70	18	55	33
AP Turnover (Days)	69	59	10	52	17
Cash Conversion Cycle (Days)	132	113	19	108	24
Current ratio	222%	285%	-63ppt	289%	-67ppt
Quick ratio	151%	208%	-57ppt	239%	-88ppt
Debt ratio	41%	33%	+8ppt	31%	+I0ppt
ROE (a)	8.08%	7.35%	+.73ppt	9.86%	-1.8ppt

(a) Annualized net income / Average total equity





Business Update and Outlook



Vision

The Best Partner for Green Energy and Intelligent Automation



MISSION

To assist customers in achieving net zero carbon emissions by 2030,

More than 50% automation of company processes

Medium term Objective



We will focus on the future industry demand and integrate with our group resources

To become the best partner of the customer's transformation and upgrade.

• Intelligent Automation



TACE Intelligent Application Center+ ...

- ◆Pick & Place
- ◆AI Machine Vision (Defect detection)
- ◆Packaging/Stacking
- ◆AGV/AMR
- **◆**MES
- Data analysis and cloud management platform

Green Energy



ACE + ACE Energy + Bluewalker

- ◆CFV & Energy saving solution
- ◆Electricity rates management and equipment control
- ◆Green Energy system planning (Renewable energy/Energy Saving /Storage equipment, System)
- ◆Apply for carbon offset
- ◆ Charging service operation Platform
- ◆ EV Charger
- ◆ UPS

Semiconductor



ACE + STC

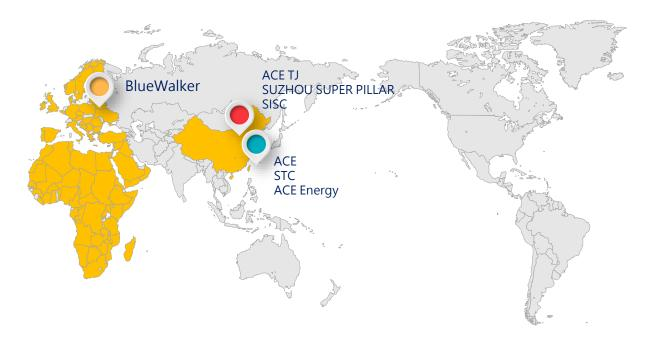
- Factory Service system/equipment/component /consumables
- Process equipment/component/consumables
- ◆Intelligent Logistics system/equipment/ component

Global Plan



Our goal is to become the best partner of green energy and intelligent automation in the world

• Continue to expand the market and establish more than 26 locations, including Europe/Africa/China/Taiwan.



EMEA, China & Taiwan

Smart Energy Development Strategy







Software/Plan/ Engineering

Energy Management Platform+ EPC







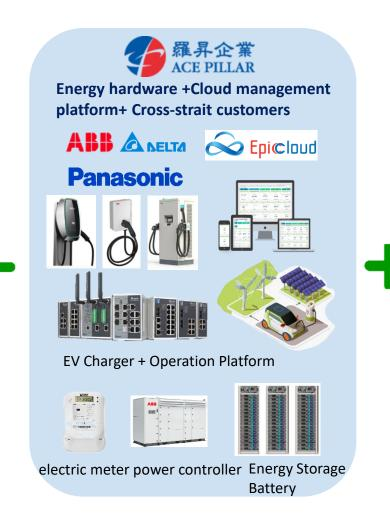
Energy Saving Planning



Energy Storage System



Green Energy System





UPS+Europe Market



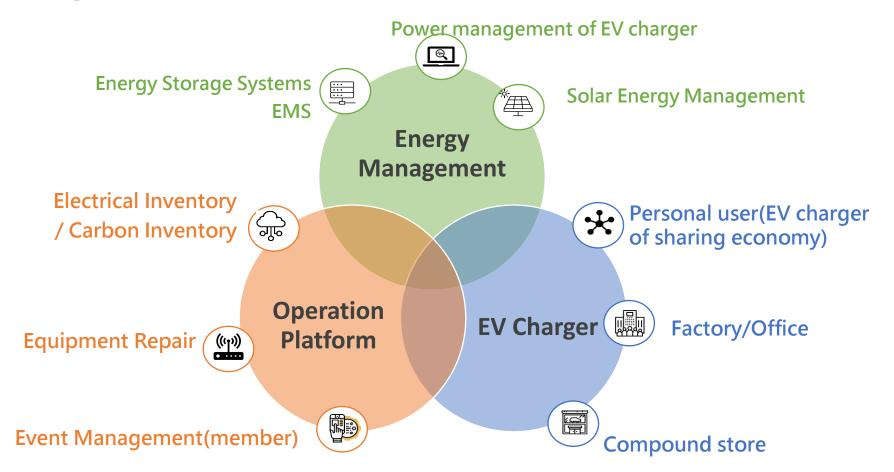
UPS



Energy Storage Battery

Cloud based Smart Energy Management Platform





Ace Pillar Smart Energy Solution



